


## X8011 PCB

## High Performance X-ray Inspection for SMT/Electronics




## The Best of Two Worlds




THTs under angled radiation



QFP orthogonally radiated



QFP orthogonally radiated



Pseudo colors display of a QFP in XMC Fast automatic inspection and high performance sample testing in one system

#### Two inspection concepts in one system

High performance open microfocus transmission tube, optional sealed direct beam tube

> Highest magnification and excellent image quality

#### **Optional use of flat panel detectors**

Intuitive operation and comprehensive analysis functions: Viscom XMC und Viscom SI

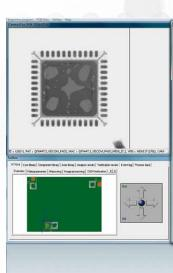
Upgradable with Viscom proprietary computed tomography

EasyClick principle for easy mounting of handling units

Unique Viscom Quality Uplink for simplified classification and effective process control

> Worldwide competent service on site, hotline and remote maintenance

In modern SMT production, components such as BGA, QFN or QFP are gaining ground. Because their connectors are mostly hidden, many soldered connections can only be reliably checked with X-ray inspection. The high resolution X-ray inspection system X8011 PCB was developed especially for these tasks. Typical applications are, for example, the inspection of electronic assemblies and components, quality assurance in power electronics, or non-destructive special inspections. With the X8011 PCB, now electronics manufacturers can draw on the first class automatic analysis routines of the Viscom AXI family X7056 with this offline solution as well. Through the simultaneous availability of the automatic X-ray analysis (Viscom SI) and the manual or semi-automatic inspection (Viscom XMC), this system offers the highest flexibility.



0=04+2+40

### First class inspection results, highest flexibility

Upune Katifi Yatifi

With the X8011 PCB, Viscom offers a smart and economical X-ray inspection system.
 The application scope reaches from sample testing analysis and special inspection of individual components, up to automatic start-up support and small series inspection. Thanks to integration of the proven automatic SI inspection analyses, the system is ideally suited for high-mix low-volume production in which only a few components need to be X-rayed.

The heart of the X-ray technology is the open microfocus transmission tube (up to 200kV). Optionally, a sealed direct beam tube (up to 130 kV) can also be employed. Both tubes are distinguished by their stable X-ray radiation during continuous operation. For the highest magnifications and best image quality, a digital flat panel detector which can also be used for angular views is employed.

For special inspections or non-standard components, the Viscom
XMC software is available on the system. With the intuitive operation and comprehensive analysis functions, the inspection objects can be easily and precisely checked. Even further,
3-D reconstruction with the Viscom proprietary computed tomography is also possible. Thus, in addition to the improved localization of defects, individual slices or section images can also be visualized with this process.

The particular strength of the system is the **fully automatic X**ray analysis with the Viscom software SI. It cumulates over 25 years' experience in assembly inspection and is **specially orien**ted to SMT production. With it, now the well-known Viscom inspection depth of the X7056 in-line family is also available for the off-line world. An additional advantage for Viscom customers is the uniform user interface, under which the X8011 PCB now can also be operated. This saves training expense, and facilitates direct communication between the systems and synchronization of the results.

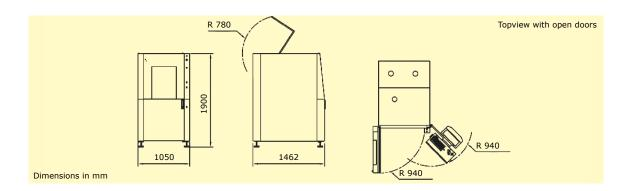
Thus the X8011 PCB can be equipped with the **unique Viscom Quality Uplink**. Through the linking of inspection results from SPI, AOI, AOI and AXI, this function provides for a **simplified classification** and **effective process control**. For example, all inspection data from the Viscom 3-D solder paste inspection can be displayed directly on the verification station of the X8011 PCB. **Failure analysis** and **correction of process errors** are therefore very **easily realized**.



# VISCOM

## Technical Specifications

		X8011 PCB <i>eco</i>	X8011 PCB plus	X8011 PCB flex	
X-ray technology				1	
X-r	ay tube	Sealed direct beam tube	Both X-ray tubes available	Viscom XT9000-T series open all-metal tube with transmission target	
Hig	h voltage	10 - 130 kV	10 - 130 kV/10 - 160 kV	10 - 160 kV	
Tub	be current	50 - 300 µA	50 - 300 μA/5 - 1000 μA	5 - 1000 μA	
Tar	get power	Max. 20 W	Max. 20 W/Max. 40 W	Max. 40 W	
Geo	ometric magnification	> 40 times	> 40 times/> 2500 times	> 2500 times	
Ima	age intensifier	6" image intensifier 12 Bit	4" digital detector 12 Bit	8" digital detector 14 Bit	
Piv	oting range	0°	0 - 52°	0 - 52°	
Res	solution (at 90 kV/80 µA)		< 16 - 50 µm/< 4 µm	< 4 µm	
X-r	ay cabinet	Fully protected device according to RöV (German X-ray regulations) dated 30 April 2003 and US Standard 21 CFR § 1020-40 and additional international standards. Radiation leakage rate < 1 $\mu$ Sv/h			
Software					
Use	er interface	Viscom XMC (Viscom SI optional)			
		SBGA analysis software BGA-S GFN analysis software QFN-S Surface analysis software (voiding calculation) ACA-S THT analysis software THT-S			
	indiale contrare publicageo				
		Wire sweep analysis software WSA-S			
		Verification station (Res-File-Viewer)			
		Viscom Process Uplink (to Viscom AOI, AXI, 3-D SPI)			
System computer					
On	erating system	Windows®			
	nitor	24"TFT Display			
Sample handling					
Ma	nipulator	X-Y-Z	X-Y-Z plus rota	ating table	
Ma	x. traversing range table	Horizontal X/Y axis: 460 x 435 mm (18.1" x 17.1") Vertical Z axis: 290 mm (11.4")			
	x. traversing range ating table	-	Horizontal X/Y axis: 330 x 430 mm (12.9" x 16.9") Vertical Z axis: 290 mm (11.4") n x 360°		
Max	x. test piece weight	10 kg (22 lbs) (with rot	tating table, 5 kg (11 lbs))		
	mple handling	Pneumatic front window			
Add	ditional axes optionally				
	ilable	Yes	Yes	Yes	
Other system data					
	nnection values	$220 \frac{1}{12} = 50.60 \text{ Hz} = 1 \frac{1}{12} \frac{1}{12} + \frac{1}{12} \frac{1}{12} + \frac{1}{12} \frac{1}{12} \frac{1}{12} + \frac{1}{12} \frac{1}{12}$			
	stem dimension	230 V; 1 P/N/PE; 50/60 Hz; 1 kVA; Air pressure 6 - 10 bar (oil-free) 1050 x 1900 x 1462 mm (41.3" x 74.8" x 57.6") (W x H x D)			
		1600 kg (3527 lbs)			
vve	ight	1000 kg (3327 lbs)			



 Headquarters:

 Viscom AG

 Carl-Buderus-Str. 9 - 15 · 30455 Hanover · Germany

 Tel.: +49 511 94996-900

 info@viscom.com · www.viscom.com

Visit our website to find international subsidiaries and representatives in Europe, USA and Asia:

www.viscom.com